Half term holiday club.

Join us at Watt a Lott castle, with the Watt a Lotts!

Thank you very much to John Hardwick for giving us permission to use this material.

Day 2 craft activities.

Welcome Back!

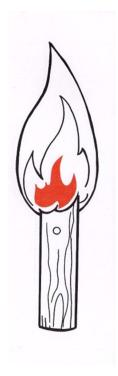
Yesterday we talked about Moses and his endurance in leading his people to freedom.

Today we are looking at the story of Gideon, and our theme is COURAGE.

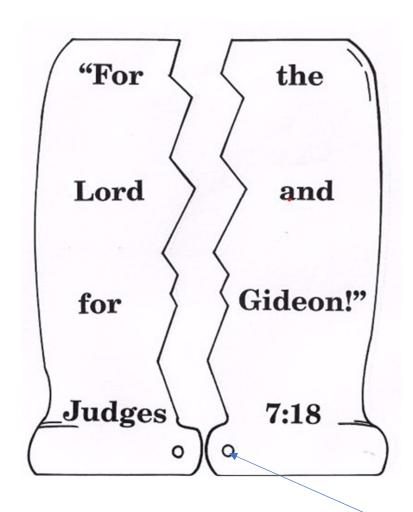
Here are some craft activities you might want to try during our session.

Torch & pitcher


Colour your torch in,



Then cut out the bits for your pitcher (next page).



Now follow the instructions below to fix the two bits together! You punch a hole in the little circles on the torch and the pitcher. Put the torch behind the pitcher and fix the two bits together so they flip open. Does it work? Well done!



You can have a go at doing this word search. Some of the words are easier to find then others, go for it!

Gideon Word Search

С R S Ε S В Α В R H C 0 N D H R D M G R Ε P N R G L T С K E S D Ν Α S U 0 Η T Η Η Ε 0 M R Ε N D В Υ S Ε R S R Η N S Т 0 R S J Т Т U M Ε Т S Ε 0 K T Ε K Ε Ζ D M M W R N Ε Ε С Ε S P D N Α


ANGEL STRENGTH ATTACK SWORD CAMP THOUSANDS THREE HUNDRED DRINK **FLEECE TORCHES HANDS TRUMPETS JARS** WARRIOR WEAKEST **MIDIANITES PROOF** WORSHIP



From: DLTK's Bible Activities for Kids

Make it to the middle of the maze.

GIDEON THE JUDGE



There are some finger puppets to cut out on the next page. Cut carefully round the outlines so you can make your puppets.

We hope you have enjoyed today's session.

It's our last session tomorrow (sniff!)

Join us for the story of Ruth, who really looked after her mother in law in times of trouble. Her story is about HOPE.

Remember the finger puppet cut outs are on the next page



